

TRUE MANUFACTURING CO., INC.

Fax (636)272-2408 • Toll Free (800)325-6152 • Intl Fax# (001)636-272-7546 rts Dept. (800)424-TRUE • Parts Dept. Fax# (636)272-9471 • www.truemfg.co

Project Name	Location				
ITEM#	Q TY	AIA#			
Model #		SIS#			

Models TGM-R-36-SC/SC-B-W

TGM-R-36-SC/SC-W-W TGM-R-36-SC/SC-S-W

TGM-R-36-SC/SC-S-S

True Glass Merchandiser

Curved Glass, Solid Colored End Refrigerator



TGM-R-36-SC/SC-B-W



TGM-R-36-SC/SC-W-W



TGM-R-36-SC/SC-S-W

ROUGH-IN DATA



TGM-R-36-SC/SC-S-S

FEATURES

- True's refrigerated glass merchandisers combine efficient, high volume merchandising and exceptional refrigeration with an elegant curved glass front for sophisticated presentation of high end desserts and pastries.
- Factory engineered, self-contained, capillary tube system using environmentally friendly R290 hydrocarbon refrigerant that has zero (0) ozone depletion potential (ODP), & 0.02 global warming potential (GWP).
- High capacity, factory balanced refrigeration system. Standard temperature range maintains cabinet temperatures of 33°F to 41°F (.5°C to 5°C), ideally suited for refrigerated bakery and cold deli products
- Cabinet is NSF/ANSI Standard 7 compliant to hold open food product.
- Two (2) rear sliding glass doors for back access.
- Exterior powder coated FDA black rounded front and back, solid wood sides with aluminun cover and front panels. Color options available (upcharge may apply) - white or stainless.
- Interior powder coated FDA white over CRS material. Color options available (upcharge may apply) - black or stainless.
- Three (3) tiered levels of adjustable wire cantilever shelves that match cabinet interior color. Chrome plated wire shelves standard on
- Curved glass front is single pane tempered glass with extra large viewing area to maximize product presentation.
- LED interior lighting provides more even lighting throughout the cabinet. Safety

STANDARD OPTIONS


Exterior Color	Black, White, or Stainless Steel
Interior Color	Black, White, or Stainless Steel
Shelving	White, Black, Chrome, or Mezzanin

Specifications subject to change without notice. Chart dimensions rounded up to the nearest 1/8" (millimeters rounded up to next whole number).

			Cabinet Dimensions (inches) (mm)		(inches)			NEM		NEMA	Cord Length (total ft.)	Crated Weight White/Black Model (lbs.)	Crated Weight Stainless Model (Ibs.)
Model	Doors	Shelves	W	D	Н	HP	Voltage	Amps		(total m)	(kg)	(kg)	
TGM-R-36-SC/SC-Δ-Δ	2	6	361/4	39	491/8	1/4	115/60/1	10.0	5-15P	8	TBD	TBD	
			921	990	1247	1/4	220-240V/50Hz	1.8	A	2.44	TBD	TBD	
						1/4	220V/60Hz	2.4					

Δ Represents Exterior/Interior (B-black, W-White, S-Stainless)

▲ Plug type varies by country.



True Glass Merchandiser:

TGM-R-36-SC/SC-W-W Curved Glass, Solid Colored End Refrigerator TGM-R-36-SC/SC-S-S



STANDARD FEATURES

Models:

TGM-R-36-SC/SC-B-W

TGM-R-36-SC/SC-S-W

- True's refrigerated display case glass merchandiser combines efficient, high volume merchandising and exceptional refrigeration with an elegant curved glass front for sophisticated presentation of high end deli, desserts and
- Designed to provide an attractive companion to our TGM-DC "dry case" display merchandiser. Please note: If units are banked together, because of side panel, a ¹/₂" (13mm) gap will remain between units.

REFRIGERATION SYSTEM

- Factory engineered, self-contained, capillary tube system using environmentally friendly R290 hydrocarbon refrigerant that has zero (0) ozone depletion potential (ODP), & 0.02 global
- True's self-cleaning RCU technology eliminates the need to clean the condenser coil, reduces energy consumption and helps maintain the coldest temperatures and freshest product.
- range maintains cabinet temperatures of 33°F to 41°F (.5°C to 5°C), ideally suited for refrigerated bakery and cold deli products. Optional temperature range maintains cabinet temperatures of 42°F to 65°F (5.5°C to 18.3°C), ideally suited for chocolate & wine options.

CABINET CONSTRUCTION

- Exterior powder coated FDA black rounded front and back, solid wood sides with aluminum cover and front panels. Color
- Curved glass front and side glass panels.
- Interior powder coated FDA white over CRS material. Color
- a high density, polyurethane insulation that has zero ozone depletion potential (ODP) and zero global warming potential

- warming potential (GWP).
- High capacity, factory balanced refrigeration system that has two (2) temperature range options. Standard temperature
- Pull Out Condensing unit slides out for easy cleaning and maintenance.

- options available (upcharge may apply) white or stainless.
- options available (upcharge may apply) black or stainless. Insulation - entire cabinet structure is foamed-in-place using
- Welded, heavy duty steel frame rail, black powder coated for
- Frame rail fitted with leg levelers

True Glass

CURVED FRONT DISPLAY GLASS

Curved glass front is single pane tempered glass with extra large viewing area to maximize product presentation.

REAR DOORS

- Two (2) rear sliding glass doors for back access.
- Each door fitted with 12" (305 mm) long aluminum handle. Sliding doors ride on stainless steel V-channel with stainless steel bearings. Doors fit within plastic channel frame.

SHELVING

Six (6) adjustable heavy duty PVC coated wire shelves standard.

Each shelf supports a maximum weight of 150 lbs. (69 kg). PAN CAPACITY

Cabinet holds two (2) 18"L x 26"D (458 mm x 661 mm) display pans, two (2) 9"L x 26"D (229 mm x 661 mm) display pans and four (4) 12"L x 18"D (305 mm x 458 mm) display pans. Pans supplied by others.

LIGHTING • LED interior lighting, two (2) clips underneath shelf to keep

wires in place. Safety shielded. MODEL FEATURES

- Evaporator is epoxy coated to eliminate the potential of
- Pull out condensing unit slides out for easy cleaning and maintenance.
- Electronic temperature control.
- NSF/ANSI Standard 7 compliant for open food product. Tested and certified for performance at NSF Type II: 80°F (27°C) and 55% relative humidity.

ELECTRICAL

Unit completely pre-wired at factory and ready for final connection to a 115/60/1 phase, 15 amp dedicated outlet. Cord and plug set included.



STANDARD OPTIONS

Upcharge and lead times may apply.

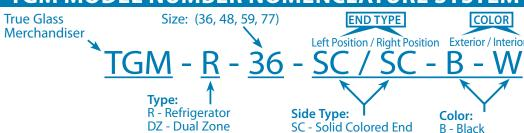
- Black exterior ☐ White exterior
- ☐ Stainless steel exterior
- White interior
- □ Black interior
- Stainless steel interior
- ☐ Solid Colored Exterior Sides with color matching interior (SC) □ White wire shelves
- ☐ Black wire shelves
- ☐ Chrome plated wire shelves
- Stainless steel mezzanine shelves
- OPTIONAL FEATURES/ACCESSORIES
- Upcharge and lead times may apply. ☐ 220-240V/50Hz
- ☐ 220V/60Hz
- Custom exterior colors (contact factory for details)
- ☐ Chocolate/Wine model available ☐ Glass shelves
- Frosted glass shelves ☐ Ratchet lock
- ☐ Electrical Receptacle
- Exterior top scale shelf
- Exterior small top service shelf
- Exterior medium top service shelf
- ☐ External front shelf kit (only available in black)
- ☐ External rear service shelf shelf kit (only available in black) 4" (102mm) Castors
- ☐ 2¹/₂" (64mm) castors
- ☐ 6" (153mm) legs
- □ 230 240V / 50 Hz.
- 220V / 60 Hz.

B - Black

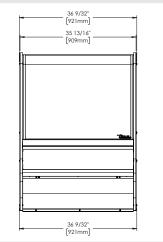
W - White

S - Stainless Steel

TGM MODEL NUMBER NOMENCLATURE SYSTEM

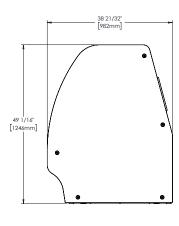


PLAN VIEW



DC - Dry Case

CW - Chocolate/Wine



METRIC DIMENSIONS ROUNDED UP TO THE NEAREST WHOLE MILLIMETER SPECIFICATIONS SUBJECT TO

	Elevation	Right	Plan	3D	Back
CL					

TRUE MANUFACTURING CO., INC.