

# TRUE MANUFACTURING CO., INC.

Fax (636)272-2408 • Toll Free (800)325-6152 • Intl Fax# (001)636-272-7546 rts Dept. (800)424-TRUE • Parts Dept. Fax# (636)272-9471 • www.truemfg.co

Project Name	LOCATION			
Ітем #	<b>Q</b> TY	AIA#		
Model #		SIS#		

Models TGM-DC-77-SC/SC-B-W TGM-DC-77-SC/SC-W-W TGM-DC-77-SC/SC-S-W TGM-DC-77-SC/SC-S-S

**True Glass Merchandiser** 

Curved Glass, Solid Colored End Refrigerator



TGM-DC-77-SC/SC-B-W



TGM-DC-77-SC/SC-W-W



TGM-DC-77-SC/SC-S-W



TGM-DC-77-SC/SC-S-S

## **FEATURES**

- True's "dry" glass merchandisers combines efficient, high volume merchandising with an elegant curved glass front for sophisticated presentation of high end desserts and
- Cabinet is NSF/ANSI Standard 2 compliant to hold open food product.
- Two (2) rear sliding glass doors for back access.
- Exterior powder coated FDA black rounded front and back, solid wood sides with aluminum cover and front panels. Color options available (upcharge may apply) - white or stainless.
- Interior powder coated FDA white over CRS material. Color options available (upcharge may apply) - black or stainless.
- Three (3) tiered levels of adjustable wire cantilever shelves that match cabinet interior color. Chrome plated wire shelves standard on stainless units.
- Curved glass front is single pane tempered glass with extra large viewing area to maximize product presentation.
- LED interior lighting provides more even lighting throughout the cabinet. Safety shielded.

# STANDARD OPTIONS

Exterior Color	Black, White, or Stainless Steel
Interior Color	Black, White, or Stainless Steel
Shelving	White, Black, Chrome, or Mezzanin

#### Specifications subject to change without notice. Chart dimensions rounded up to the pearest 1/8"

Chart difficultions founded up to the ficules to a (minimized sup to fiext whole flambe									At Whole Halliber).		
	Rear		Cabinet Dimensions (inches) (mm)				NEMA	Cord Length (total ft.)	Crated Weight White/Black Model (lbs.)	Crated Weight Stainless Model (Ibs.)	
Model		Shelves	W	D	Н	Voltage	Amps		(total nt.)	(kg)	(kg)
TGM-DC-77-SC/SC-Δ-Δ	2	6	771⁄4	39	491/8	115/60/1	7.0	5-15P	9	TBD	TBD
			1962	990	1247				2.74	TBD	TBD

Δ Represents Exterior/Interior (B-black, W-White, S-Stainless)

**ROUGH-IN DATA** 

MADE WITH INNOVATION COLUMN TO US		APPROVALS:	AVAILABLE AT:
10/23	Printed in U.S.A.		

**True Glass Merchandiser:** 

Curved Glass, Solid Colored End Refrigerator



## STANDARD FEATURES

### **DESIGN**

Models:

• True's dry display case glass merchandiser combines efficient, high volume merchandising and exceptional refrigeration with an elegant curved glass front for sophisticated presentation of high end deli, desserts and pastries.

TGM-DC-77-SC/SC-B-W TGM-DC-77-SC/SC-W-\

TGM-DC-77-SC/SC-S-W TGM-DC-77-SC/SC-S-S

• Designed to provide an attractive companion to our TGM-R "refrigerated" glass merchandiser. Please note: If units are banked together, because of side panel, a 1/2" (13mm) gap will remain between units.

### CABINET CONSTRUCTION

- Exterior powder coated FDA black rounded front and back, solid wood sides with aluminum cover and front panels. Color options available (upcharge may apply) - white or stainless.
- Curved glass front and side glass panels.
- Interior powder coated FDA white over CRS material. Color options available (upcharge may apply) - black or stainless.
- Insulation entire cabinet structure is foamed-inplace using a high density, polyurethane insulation that has zero ozone depletion potential (ODP) and zero global warming potential (GWP).
- Welded, heavy duty steel frame rail, black powder coated for corrosion protection.
- Frame rail fitted with leg levelers.

### **CURVED FRONT DISPLAY GLASS**

• Curved glass front is single pane tempered glass with extra large viewing area to maximize product presentation.

#### **REAR DOORS**

- Two (2) rear sliding glass doors for back access.
- Each door fitted with 12" (305 mm) long aluminum handle.
- Sliding doors ride on stainless steel V-channel with stainless steel bearings. Doors fit within plastic channel frame.

#### **SHELVING**

- Six (6) adjustable heavy duty PVC coated wire shelves standard.
- Each shelf supports a maximum weight of 150 lbs. (69 kg).

### **PAN CAPACITY**

• Cabinet holds eight (8) 18"L x 26"D (458 mm x 661 mm) display pans and twelve (12) 12"L x 18"D (305 mm x 458 mm) display pans. Pans supplied by

#### LIGHTING

• LED interior lighting, two (2) clips underneath shelf to keep wires in place. Safety shielded.

## **MODEL FEATURES**

• NSF/ANSI Standard 2 compliant for open food product.

### **ELECTRICAL**

• Unit completely pre-wired at factory and ready for final connection to a 115/60/1 phase, 15 amp dedicated outlet. Cord and plug set included.



## **STANDARD OPTIONS**

Upcharge and lead times may apply.

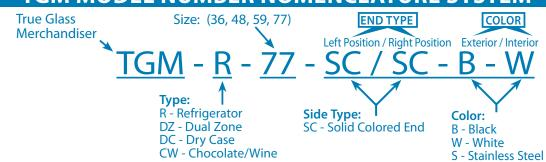
- ☐ Black exterior
- White exterior
- ☐ Stainless steel exterior
- White interior □ Black interior
- ☐ Stainless steel interior
- ☐ Solid Colored Exterior Sides with color matching interior (SC)
- ☐ White wire shelves
- ☐ Black wire shelves
- ☐ Chrome plated wire shelves
- ☐ Stainless steel mezzanine shelves

### **OPTIONAL FEATURES/ACCESSORIES**

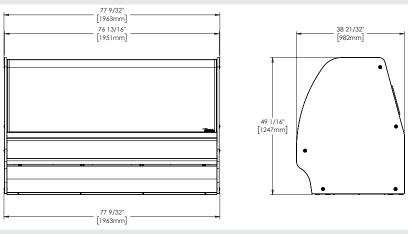
Upcharge and lead times may apply.

- ☐ Custom exterior colors (contact factory for details)
- ☐ Glass shelves
- ☐ Frosted glass shelves
- ☐ Ratchet lock
- ☐ Electrical Receptacle ☐ Exterior top scale shelf
- ☐ Exterior small top service shelf
- ☐ Exterior medium top service shelf
- ☐ Exterior large top service shelf
- ☐ External front shelf kit (only available in black)
- ☐ External rear service shelf shelf kit (only available in


# TGM MODEL NUMBER NOMENCLATURE SYSTEM



## PLAN VIEW



METRIC DIMENSIONS ROUNDED UP TO THE NEAREST WHOLE MILLIMETER SPECIFICATIONS SUBJECT TO



## TRUE MANUFACTURING CO., INC.