

## TRUE MANUFACTURING CO., INC.

Fax (636)272-2408 • Toll Free (800)325-6152 • Intl Fax# (001)636-272-7546 rts Dept. (800)424-TRUE • Parts Dept. Fax# (636)272-9471 • www.truemfg.co

Project Name	LOCATION				
Ітем #	<b>Q</b> TY	AIA#			
Model #		SIS#			

Models TGM-DC-36-SC/SC-B-W TGM-DC-36-SC/SC-W-W TGM-DC-36-SC/SC-S-W TGM-DC-36-SC/SC-S-S

True Glass Merchandiser

Curved Glass, Solid Colored End Dry Case



TGM-DC-36-SC/SC-B-W



TGM-DC-36-SC/SC-W-W



TGM-DC-36-SC/SC-S-W

ROUGH-IN DATA



TGM-DC-36-SC/SC-S-S

# **FEATURES**

- True's "dry" glass merchandisers combines efficient, high volume merchandising with an elegant curved glass front for sophisticated presentation of high end desserts and
- Cabinet is NSF/ANSI Standard 2 compliant to hold open food product.
- Two (2) rear sliding glass doors for back access.
- Exterior powder coated FDA black rounded front and back, solid wood sides with aluminum cover and front panels. Color options available (upcharge may apply) - white or
- Interior powder coated FDA white over CRS material. Color options available (upcharge may apply) - black or stainless.
- Three (3) tiered levels of adjustable wire cantilever shelves that match cabinet interior color. Chrome plated wire shelves standard on stainless units.
- Curved glass front is single pane tempered glass with extra large viewing area to maximize product presentation.
- LED interior lighting provides more even lighting throughout the cabinet. Safety shielded.

# STANDARD OPTIONS

Exterior Color	Black, White, or Stainless Steel
Interior Color	Black, White, or Stainless Steel
Shelving	White, Black, Chrome, or Mezzanin

	Specifications subject to change without notice.
Chart dimensions rounded up to the nearest \%" (	(millimeters rounded up to next whole number).

				et Dimer (inches) (mm)					NEMA	Cord Length (total ft.)	Crated Weight White/Black Model (lbs.)	Crated Weight Stainless Model (Ibs.)
										, ,	`. '	` '
Model	Doors	Shelves	W	D	Н	HP	Voltage	Amps	Config.	(total m)	(kg)	(kg)
TGM-R-36-SC/SC-B-W	2	6	361/4	39	49%	1/4	115/60/1	10.0	5-15P	8	TBD	TBD
			921	990	1247	1/4	230-240/50/1	1.8	<b>A</b>	2.44	TBD	TBD
						1/4	220/60/1	2.4				

Δ Represents Exterior/Interior (B-black, W-White, S-Stainless)

	APPROVALS:	AVAILABLE AT:
MADE WITH IN THE USA  WHE USA		
, IN THE USA		
10/23	Printed in U.S.A.	

#### Models:

TGM-DC-36-SC/SC-B-W TGM-DC-36-SC/SC-W-\

Curved Glass, Solid Colored End Dry Case TGM-DC-36-SC/SC-S-W TGM-DC-36-SC/SC-S-S

# **True Glass Merchandiser:**



## STANDARD FEATURES

#### **DESIGN**

- True's dry display case glass merchandiser combines efficient, high volume merchandising and exceptional refrigeration with an elegant curved glass front for sophisticated presentation of high end deli, desserts and pastries.
- Designed to provide an attractive companion to our TGM-R "refrigerated" glass merchandiser. Please note: If units are banked together, because of side panel, a <sup>1</sup>/<sub>2</sub>" (13mm) gap will remain between units.

#### **CABINET CONSTRUCTION**

- Exterior powder coated FDA black rounded front and back, solid wood sides with aluminum cover and front panels. Color options available (upcharge may apply) white or stainless.
- Curved glass front and side glass panels.
- Interior powder coated FDA white over CRS material. Color options available (upcharge may apply) - black
- Insulation entire cabinet structure is foamed-in-place using a high density, polyurethane insulation that has zero ozone depletion potential (ODP) and zero global warming potential (GWP).
- Welded, heavy duty steel frame rail, black powder coated for corrosion protection.
- Frame rail fitted with leg levelers.

## **CURVED FRONT DISPLAY GLASS**

True Glass

• Curved glass front is single pane tempered glass with extra large viewing area to maximize product presentation

#### REAR DOORS

• Two (2) rear sliding glass doors for back access.

#### • Each door fitted with 12" (305 mm) long aluminum handle.

• Sliding doors ride on stainless steel V-channel with stainless steel bearings. Doors fit within plastic channel frame.

#### **SHELVING**

- Six (6) adjustable heavy duty PVC coated wire shelves standard.
- Each shelf supports a maximum weight of 150 lbs. (69 ka).

#### **PAN CAPACITY**

• Cabinet holds two (2) 18"L x 26"D (458 mm x 661 mm) display pans, two (2) 9"L x 26"D (229 mm x 661 mm) display pans and four (4) 12"L x 18"D (305 mm x 458 mm) display pans. Pans supplied by others.

#### LIGHTING

• LED interior lighting, two (2) clips underneath shelf to keep wires in place. Safety shielded.

#### **MODEL FEATURES**

• NSF/ANSI Standard 2 compliant for open food product.

#### **ELECTRICAL**

• Unit completely pre-wired at factory and ready for final connection to a 115/60/1 phase, 15 amp dedicated outlet. Cord and plug set included.



#### STANDARD OPTIONS

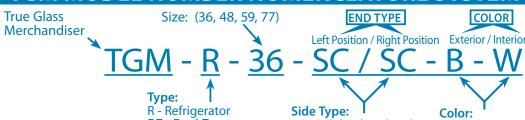
### Upcharge and lead times may apply.

- Black exterior
- White exterior
- ☐ Stainless steel exterior
- White interior
- □ Black interior
- ☐ Stainless steel interior
- ☐ Solid Colored Exterior Sides with color matching interior (SC)
- ☐ White wire shelves
- Black wire shelves ☐ Chrome plated wire shelves
- ☐ Stainless steel mezzanine shelves

## **OPTIONAL FEATURES/ACCESSORIES**

- Upcharge and lead times may apply. □ 230 - 240V / 50 Hz.
- □ 208 230V / 60 Hz.
- ☐ Custom exterior colors (contact factory for details)
- ☐ Glass shelves
- ☐ Frosted glass shelves
- ☐ Ratchet lock
- ☐ Electrical Receptacle ☐ Exterior top scale shelf
- ☐ Exterior small top service shelf
- ☐ Exterior medium top service shelf
- ☐ Exterior large top service shelf
- ☐ External front shelf kit (only available in black)
- ☐ External rear service shelf shelf kit (only available in black)
- ☐ 4" (102mm) Castors
- ☐ 2<sup>1</sup>/<sub>2</sub>" (64mm) castors
- ☐ 6" (153mm) legs

# TGM MODEL NUMBER NOMENCLATURE SYSTEM



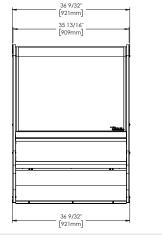
DZ - Dual Zone DC - Dry Case CW - Chocolate/Wine

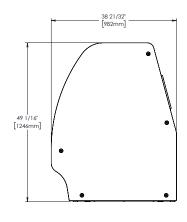
SC - Solid Colored End

B - Black W - White

S - Stainless Steel

## PLAN VIEW





METRIC DIMENSIONS ROUNDED UP TO THE NEAREST WHOLE MILLIMETER SPECIFICATIONS SUBJECT TO

KCL	Elevation	Right	Plan	3D	Back

## TRUE MANUFACTURING CO., INC.