

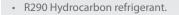
USA FOODSERVICE DIVISION

TDR52-RISZ1-L-S-SS-1

True Draft Refrigerator • Reach-in single zone refrigerator

Project Name	Location	Item #	Quantity	Model #	AIA#	SIS#

FEATURES



- Temperatures of 33°F to 38°F (.5°C to 3.3°C)
- · Exterior: Stainless steel.
- · Interior: Stainless steel.
- True's self-cleaning RCU technology eliminates the need to clean the condenser coil, reduces energy consumption and helps maintain the coldest temperatures and freshest product.
- · White LED lighting.
- NSF/ANSI standard 7 compliant for the storage and/or display of packaged or bottled product.
- · UL Rated for outdoor use.
- Three (3) interior access ports.
- · Field reversible doors.
- · Zero clearance (side and back).
- · Front air intake / front air discharge.
- Electronic temperature control with exterior digital display.
- 15" (381mm) surface mounted drip tray trough.
- 3" (77mm) diameter insulated columns with single faucet and 2-way manifold.

ikus,

ROUGH-IN DATA

Specifications subject to change without notice. Chart dimensions rounded up to the nearest 1/8" (millimeters rounded up to next whole number).

					Capacity			Cabinet Dimensions (inches)			115V/60/1			Cord Length‡	Crated
Model	Doors	Shelves	Home Brew Barrels	1/6 Barrels	Slim 1/4 Barrels	1/4 Barrels	1/2 Barrels	w	(mm) D†	н	НР	Voltage Amps	NEMA		Weight (lbs.) (kg)
TDR52-RISZ1-L-S-SS-1	2	0	8	7	4	2	2	52	24%	34¾	1/5	1.8	5-15P	10	355
								1321	631	881				3.04	161

† Depth does not include 1½" (35 mm) for door handles. * Height does not include 15¾" (400 mm) for draft towers or 1/4" (7 mm) for leg levelers. ‡ Cord length listed represents usable cord length.











TDR52-RISZ1-L-S-SS-1

True Draft Refrigerator • Reach-in single zone refrigerator

ADDITIONAL FEATURES

Refrigeration System

- Factory engineered, self-contained, capillary tube system.
- Environmentally friendly R290 hydrocarbon refrigerant.
- Forced air refrigeration system which maintains 33°F to 38°F (.5°C to 3.3°C) product temperatures
- True's self-cleaning RCU technology eliminates the need to clean the condenser coil, reduces energy consumption and helps maintain the coldest temperatures and freshest product.

Cabinet Construction

- Exterior: Stainless steel front, side and countertop
- Interior: Stainless steel floor and sides with ABS plastic ceiling
- Insulation: Entire cabinet is foamed-in-place using a high density, polyurethane insulation that has zero ozone depletion and zero global warming potential.
- · Base fitted with leg levelers

Doors

- Door locks standard in countertop.
- Field Reversible Doors standard (reverse hinge kit included).
- · Door threshold with reinforced lip.

Model Features

- NSF/ANSI Standard 7 compliant for the storage and/or display of packaged or bottled product.
- · UL approved for outdoor use.
- · Electronic temp control with exterior digital display.
- Three (3) access ports standard (see drawing for locations).
- 3" (77 mm) diameter insulated columns with single faucet and 2-way manifold.
- 15" (381 mm) surface mounted drip tray troughs.
- · Insulated and chilled draft columns.

Electrical

 Unit completely pre-wired at factory and ready for final connection to a 115/60/1 phase, 15 amp dedicated outlet. Cord and plug set included.

Optional Features/Accessories (upcharge and lead times may apply)

☐ Castors 7/8" (23 mm) rollers, 2" (51mm), 3" (77mm), 4" (102mm),

5" (127mm) castors

☐ 6" (153mm) legs

☐ 6" (153mm) seismic legs

 \square Alternative temperature zones available (red wine, white wine, beer)

☐ Right side compressor

☐ Shelving (wine, cut-out, additional. Available in gray or black)

☐ Bottle Organizers

☐ Draft columns (8 options, beer, coffee and wine available)

☐ Manifolds (2-way, 3-way, 4-way)

☐ Spill Pan and Grate 7", 11", 19", 23", 27", 31", 35". (15" comes standard.)

☐ Draft Column Hole Cover

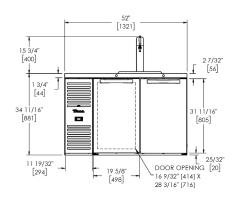
☐ Access Ports

☐ CO₂ Pressure Regulator

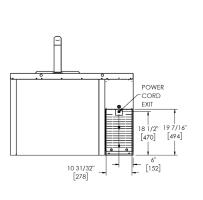
☐ Drain Bottle & Hanger Bracket

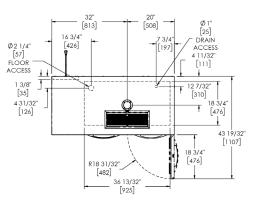
PLAN VIEWS

Plan View Notes: Dimensions in brackets are in millimeters. • Depth does not include $1\frac{1}{2}$ " (35 mm) for door handles. • Height does not include $15\frac{3}{4}$ " (400 mm) for draft towers or $\frac{1}{4}$ " (7 mm) for leg levelers.



26 13/32" [670] 24 27/32" [631] 20 3/4" [527] [25] 30 27/32" ACCESS **OPPOSITE** CONDENSING UNIT 3 15/16" [100] [578] 4 5/16" 24 21/32" [626]





FRONT VIEW

SIDE VIEW

BACK VIEW

TOP VIEW