

## **USA FOODSERVICE DIVISION**

# TDR36-RISZ1-L-B-S-1

True Draft Refrigerator • Reach-in single zone refrigerator

Project Name	Location	Item #	Quantity	Model #	AIA #	SIS#	
						ı	



## FEATURES

- R290 Hydrocarbon refrigerant.
- Temperatures of 33°F to 38°F (.5°C to 3.3°C)
- Exterior: Black powder coated cold rollled steel with Stainless steel countertop.
- · Interior: Stainless steel.
- True's self-cleaning RCU technology eliminates the need to clean the condenser coil, reduces energy consumption and helps maintain the coldest temperatures and freshest product.
- White LED lighting.
- NSF/ANSI standard 7 compliant for the storage and/or display of packaged or bottled product.
- UL Rated for outdoor use.
- Three (3) interior access ports.
- · Field reversible doors.
- · Zero clearance (side and back).
- · Front air intake / front air discharge.
- Electronic temperature control with exterior digital display.
- 15" (381mm) surface mounted drip tray trough.
- 3" (77mm) diameter insulated columns with single faucet and 2-way manifold.

## **ROUGH-IN DATA**

Specifications subject to change without notice. Chart dimensions rounded up to the nearest 1/8" (millimeters rounded up to next whole number).

					Capacity			Cabinet Dimensions (inches) (mm)			115V/60/1 Voltage			Cord Length‡	Crated
Model	Doors	Shelves	Home Brew Barrels	1/6 Barrels	Slim 1/4 Barrels		1/2 Barrels	W	D†	Н	НР	Amps	NEMA	(total ft.) (total m)	Weight (lbs.) (kg)
TDR36-RISZ1-L-B-S-1	1	0	4	4	2	1	1	36	24%	34¾	1/5	1.8	5-15P	10	270
								914	631	881				3.04	122

†Depth does not include 1½" (35 mm) for door handles. \*Height does not include 15¾" (400 mm) for draft towers or 1/4" (7 mm) for leg levelers. ‡Cord length listed represents usable cord length.











## TDR36-RISZ1-L-B-S-1

True Draft Refrigerator • Reach-in single zone refrigerator

## ADDITIONAL FEATURES

## **Refrigeration System**

- Factory engineered, self-contained, capillary tube system.
- Environmentally friendly R290 hydrocarbon refrigerant.
- Forced air refrigeration system which maintains 33°F to 38°F (.5°C to 3.3°C) product temperatures
- True's self-cleaning RCU technology eliminates the need to clean the condenser coil, reduces energy consumption and helps maintain the coldest temperatures and freshest product.

#### **Cabinet Construction**

- Exterior: Black powder coated cold rollled steel with Stainless steel countertop.
- Interior: Stainless steel floor and sides with ABS plastic ceiling
- Insulation: Entire cabinet is foamed-in-place using a high density, polyurethane insulation that has zero ozone depletion and zero global warming potential.
- Base fitted with leg levelers

#### **Doors**

- Door locks standard in countertop.
- Field Reversible Doors standard (reverse hinge kit included).
- · Door threshold with reinforced lip.

## **Model Features**

- NSF/ANSI Standard 7 compliant for the storage and/or display of packaged or bottled product.
- · UL approved for outdoor use.
- · Electronic temp control with exterior digital display.
- Three (3) access ports standard (see drawing for locations).
- 3" (77 mm) diameter insulated columns with single faucet and 2-way manifold.
- 15" (381 mm) surface mounted drip tray troughs.
- Insulated and chilled draft columns.

#### Electrical

 Unit completely pre-wired at factory and ready for final connection to a 115/60/1 phase, 15 amp dedicated outlet.
Cord and plug set included.

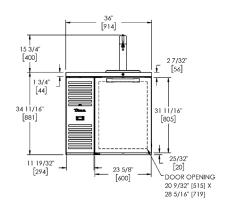
## **Optional Features/Accessories** (upcharge and lead times may apply)

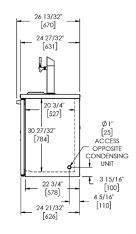
☐ Castors 7/8" (23 mm) rollers, 2" (51mm), 3" (77mm), 4" (102mm),

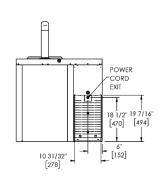
- 5" (127mm) castors
- ☐ 6" (153mm) legs
- ☐ 6" (153mm) seismic legs
- $\hfill\square$  Alternative temperature zones available (red wine, white wine, beer)
- ☐ Right side compressor
- ☐ Shelving (wine, cut-out, additional. Available in gray or black)
- ☐ Bottle Organizers
- ☐ Draft columns (8 options, beer, coffee and wine available)
- ☐ Manifolds (2-way, 3-way, 4-way)
- ☐ Spill Pan and Grate 7", 11", 19", 23", 27", 31", 35". (15" comes standard.)
- ☐ Draft Column Hole Cover
- ☐ Access Ports
- ☐ CO<sub>2</sub> Pressure Regulator
- ☐ Drain Bottle & Hanger Bracket

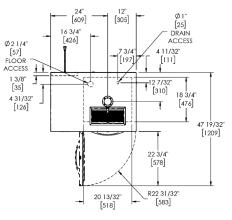
## PLAN VIEWS

Plan View Notes: Dimensions in brackets are in millimeters. • Depth does not include 1½" (35 mm) for door handles. • Height does not include 15¾" (400 mm) for draft towers or ¼" (7 mm) for leg levelers.









FRONT VIEW

BACK VIEW

**TOP VIEW**