

TRUE MANUFACTURING CO., INC.

2001 East Terra Lane • O'Fallon, Missouri 63366-4434 • (636)240-2400 Fax (636)272-2408 • Toll Free (800)325-6152 • Intl Fax# (001)636-272-7546 rts Dept. (800)424-TRUE • Parts Dept. Fax# (636)272-9471 • www.truemfg.con

| Project Name | LOCATION | | | | | |
|--------------|-------------|------|--|--|--|--|
| Ітем # | Q TY | AIA# | | | | |
| MODEL # | | SIS# | | | | |

Models TDM-DZ-48-GE/GE-B-W TDM-DZ-48-GE/GE-W-W TDM-DZ-48-GE/GE-S-W TDM-DZ-48-GE/GE-S-S

True Display Merchandiser

Curved Glass, Glass End Dual Zone





TDM-DZ-48-GE/GE-B-W

TDM-DZ-48-GE/GE-S-S

ROUGH-IN DATA







FEATURES

- True's refrigerated display merchandisers combine efficient, high volume merchandising and exceptional refrigeration with an elegant curved glass front for sophisticated presentation of high end desserts and pastries.
- Factory engineered, self-contained, capillary tube system using environmentally friendly R290 hydrocarbon refrigerant that has zero (0) ozone depletion potential (ODP), & 0.02 global warming potential (GWP).
- Refrigerated section features high capacity, factory balanced refrigeration system Standard temperature range maintains cabinet temperatures of 33°F to 41°F (.5°C to 5°C), ideally suited for refrigerated bakery and cold deli products.
- Cabinet is NSF/ANSI Standard 7 compliant to hold open food product.
- Two (2) rear sliding glass doors for back access.
- Exterior powder coated FDA black rounded front and back, black aluminum aesthetic side and front panels. Color options available (upcharge may apply) - white or stainless. Curved glass front and side glass panels.
- Interior powder coated FDA white over CRS material. Color options available (upcharge may apply) - black or stainless.
- Six (6) tiered levels of adjustable wire cantilever shelves that match cabinet interior color. Chromo plated wire shelves standard on stainless units.
- Front glass swings Up for easy cleaning access.
- LED interior lighting provides more even lighting throughout the cabinet. Safety shielded.

STANDARD OPTIONS

| Exterior Color | Black, White, or Stainless Steel |
|-------------------|--|
| Interior Color | Black, White, or Stainless Steel |
| Glass End (GE) | Clear Glass Interior/Clear Glass Exterior with Black Trim |
| Shelving | White, Black, Chrome, or Mezzanin |


TDM-DZ-48-GE/GE-B-B (optional black interior)

Specifications subject to change without notice. Chart dimensions rounded up to the pearest 1/4

| Chart differsions rounded up to the flearest 78 (fillimineters rounded up to flext whole had | | | | | | | | | | xt whole humber) | | |
|--|-------|---------|--|-----|-------|-----|--------------|-------------------------------|--|--|------|------|
| | | | Cabinet Dimensions (inches) (mm) | | | | NEMA | Cord Length (total ft.) | Crated Weight White/Black Model (lbs.) | Crated Weight Stainless Model (Ibs.) | | |
| Model | Doors | Shelves | W | D | Н | HP | Voltage | Amps | | (total m) | (kg) | (kg) |
| TDM-DZ-48-GE/GE-Δ/Δ | 2 | 6 | 481⁄4 | 39 | 491/8 | 1/4 | 115/60/1 | 10.0 | 5-15P | 8 | 690 | TBD |
| | | | 1226 | 991 | 1248 | 1/4 | 230-240/50/1 | 1.7 | | 2.44 | 313 | TBD |

Δ Represents Exterior/Interior (B-black, W-White, S-Stainless)

▲ Plug type varies by country.



Models:

TDM-DZ-48-GE/GE-B-W TDM-DZ-48-GE/GE-W-V

Curved Glass, Glass End Dual Zone TDM-DZ-48-GE/GE-S-W TDM-DZ-48-GE/GE-S-S



STANDARD FEATURES

DESIGN

- True's combination "refrigerated" and "dry" display case combines efficient, high volume merchandising and exceptional refrigeration with an elegant curved glass front for sophisticated presentation of high end delidesserts and pastries.
- Please note: If units are banked together, because of side panel, a 1/2" gap will remain between units.

REFRIGERATION SYSTEM

- Factory engineered, self-contained, capillary tube system using environmentally friendly R290 hydrocarbon refrigerant that has zero (0) ozone depletion potential (ODP), & 0.02 global warming potential (GWP).
- True's self-cleaning RCU technology eliminates the need to clean the condenser coil, reduces energy consumption and helps maintain the coldest temperatures and freshest
- High capacity, factory balanced refrigeration system that has two (2) temperature range options in refrigerated section. Standard temperature range maintains cabinet temperatures of 33°F to 41°F (.5°C to 5°C), ideally suited for refrigerated bakery and cold deli products. Optional temperature range maintains cabinet temperatures of 42°F to 65°F (5.5°C to 18.3°C), ideally suited for chocolate
- Pull Out Condensing unit slides out for easy cleaning and maintenance.

CABINET CONSTRUCTION

- Exterior powder coated FDA black rounded front and back, black aluminum aesthetic side and front panels. Color options available (upcharge may apply) - white or
- Curved glass front and side glass panels.

• Interior - powder coated FDA white over CRS material. Color options available (upcharge may apply) - black or stainless.

True Display Merchandiser:

- Insulation entire cabinet structure is foamed-in-place using a high density, polyurethane insulation that has zero ozone depletion potential (ODP) and zero global warming notential (GWP).
- Welded, heavy duty steel frame rail, black powder coated for corrosion protection.
- · Frame rail fitted with leg levelers.

CURVED FRONT DISPLAY GLASS

• Curved glass front and side panels are single pane tempered glass. Front glass opens from closed to fully open to provide extra large viewing area to maximize product presentation while allowing full frontal access.

REAR DOORS

- Two (2) rear sliding glass doors for back access.
 Each door fitted with 12" (305 mm) long aluminum handle.
- Sliding doors ride on stainless steel V-channel with stainless steel bearings. Doors fit within plastic channel

SHELVING

- Six (6) adjustable heavy duty PVC coated wire shelves standard.
- Each shelf supports a maximum weight of 150 lbs. (69 kg).

PAN CAPACITY

• Cabinet holds four (4) 18"L x 26"D (458 mm x 661 mm) display pans and four (4) 12"L x 18"D (305 mm x 458 mm) display pans. Pans supplied by others.

LIGHTING

 LED interior lighting, two (2) clips underneath shelf to keep wires in place. Safety shielded.

MODEL FEATURES

- Refrigerator evaporator is epoxy coated to eliminate the potential of corrosion
- Front glass swings Up for easy cleaning access.
- Pull out condensing unit slides out for easy cleaning and maintenance.
- Electronic temperature control.
- NSF/ANSI Standard 7 compliant for open food product. Tested and certified for performance at NSF Type II: 80°F (27°C) and 55% relative humidity.

ELECTRICAL

 Unit completely pre-wired at factory and ready for final connection to a 115/60/1 phase, 15 amp dedicated outlet. Cord and plug set included.



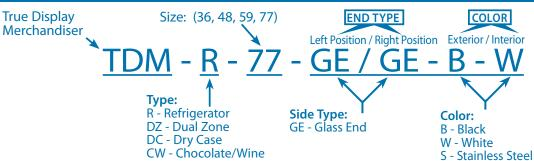
115/60/1 NEMA-5-15R

OPTIONAL FEATURES/ACCESSORIES

Upcharge and lead times may apply. 230 - 240V / 50 Hz.

- ☐ White exterior
- Stainless steel exterior
- ☐ Custom exterior colors (contact factory for details)
- □ Black interior Stainless steel interior
- □ Black wire shelves
- ☐ Chrome plated wire shelves
- ☐ Stainless mezzanine shelves

TDM MODEL NUMBER NOMENCLATURE SYSTEM




End Types Pictured Below

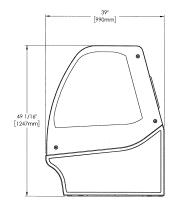


GE

(Stainless Exterior)

PLAN VIEW





METRIC DIMENSIONS ROUNDED UP TO THE NEAREST WHOLE MILLIMETER SPECIFICATIONS SUBJECT TO

| KCL | Elevation | Right | Plan | 3D | Back |
|-----|-----------|-------|------|----|------|
| KCL | | | | | |

TRUE MANUFACTURING CO., INC.