

| PROJECT NAME | LOCATION |         |      |
|--------------|----------|---------|------|
| ITEM #       | QTY      | Model # | SIS# |

# **SPEC SERIES®**

REACH-IN SOLID SWING HALF DOOR FREEZERS WITH HYDROCARBON REFRIGERANT

models STR2F-4HS-HC STA2F-4HS-HC STG2F-4HS-HC



| STR2F-4HS-HC |   |  |  |  |
|--------------|---|--|--|--|
| Exterior     | Stainless steel door, front & sides.                                  |  |  |  |
| Interior     | Stainless steel side walls, back, floor, door liner, & ceiling.       |  |  |  |
| Shelving     | (1) Interior kit option included per full section, factory installed. |  |  |  |

| STA2F-4HS-HC |  |  |  |  |  |
|--------------|--|--|--|--|--|
| Exterior     | Stainless steel door, front & sides.                         |  |  |  |  |
| Interior     | Aluminum side walls & back. Stainless steel floor & ceiling. |  |  |  |  |
| Shelving     | (3) Heavy duty, chrome plated, wire shelves per section.     |  |  |  |  |

| STG2F-4HS-HC |  |  |  |  |
|--------------|--|--|--|--|
| Exterior     | Stainless steel door & front, with matching aluminum sides.  |  |  |  |
| Interior     | Aluminum side walls & back. Stainless steel floor & ceiling. |  |  |  |
| Shelving     | (3) Heavy duty, PVC coated, wire shelves per section.        |  |  |  |

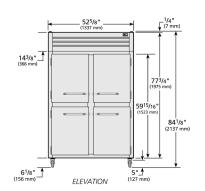
#### **SPECIFICATIONS Dimensions** in. mm. Width 52% 1337 Depth 333/4 858 Height 1975 773/4 U.S. International Electrical Horsepower N/A 11/4 9.4 N/A Amps Voltage 115/60/1 NEMA 5-15P Cord Length 9 ft. 2.74 M.

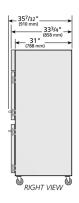


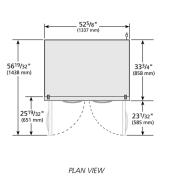
#### 115/60/1 NEMA-5-15R

\* Height does not include 61/8" (156 mm) for castors or 6" (153 mm) for optional legs. Height does not include 1/4" (7mm) for system mechanical components. † Depth does not include 11/2 for door handle.

### plan view







 $Specifications \ subject \ to \ change \ without \ notice.$  Chart dimensions are rounded up to the nearest %" (millimeters rounded up to the next whole number).







| PROJECT NAME | LOCATION |         | AIA# |  |
|--------------|----------|---------|------|--|
| ITEM #       | QTY      | MODEL # | SIS# |  |

## **SPEC SERIES®**

REACH-IN SOLID SWING HALF DOOR FREEZERS WITH HYDROCARBON REFRIGERANT

models

STR2F-4HS-HC

STA2F-4HS-HC

STG2F-4HS-HC



## standard features

#### **REFRIGERATION SYSTEM**

- Factory engineered, self-contained, capillary tube system using environmentally friendly R290 hydrocarbon refrigerant that has zero (0) ozone depletion potential (ODP), & 0.02 global warming potential (GWP).
- High capacity, factory balanced refrigeration system that maintains -10°F (-23.3°C) temperatures. Ideal for both frozen foods and ice cream.
- State of the art, electronically commutated evaporator and condenser fan motors. ECM motors operate at higher peak efficiencies and move a more consistent volume of air which produces less heat, reduces energy consumption and provides greater motor reliability.
- Top mounted refrigeration system with evaporator positioned out of food zone to maximize capacity.
- Automatic defrost system timeinitiated, temperature-terminated.
   Saves energy consumption and provides shortest possible defrost cycle.
- Automatic evaporator fan motor delay during defrost cycle.

#### **CABINET CONSTRUCTION**

- Insulation Entire cabinet structure and solid door are foamed-in-place using a high density, polyurethane insulation that has zero ozone depletion potential (ODP) and zero global warming potential (GWP).
- 5" (127 mm) diameter plate castors locks provided on front set.

MET

#### **DOORS**

- Lifetime guaranteed bolt style door locks standard.
- Lifetime guaranteed heavy duty all metal working door handles.
- Positive seal self-closing door with 120° stay open feature. Lifetime guaranteed external cam lift door hinges, four (4) per door section.
- Magnetic door gaskets of one piece construction, removable without tools for ease of cleaning.

#### LIGHTING

LED interior lighting, safety shielded.

#### **MODEL FEATURES**

- Exterior digital temperature display, available with either °F or °C.
- Evaporator epoxy coated to eliminate the potential of corrosion
- Curb mounting ready.
- NSF/ANSI Standard 7 compliant for open food product.

#### **ELECTRICAL**

 Unit completely pre-wired at factory and ready for final connection to a 115/60/1 phase, 15 amp dedicated outlet. Cord and plug set included.

### OPTIONAL FEATURES/ ACCESSORIES

(upcharge & lead times may apply)

- 6" (153 mm) standard legs.
- 6" (153 mm) seismic/flanged legs.
- 6" (153 mm) stainless steel legs.
- Field reversible hinge.
- · Additional shelves.
- Stainless back. (STR, STA, STG)
- · Security package.

#### SHELVING KIT OPTIONS

- STR series kits factory installed at no charge. STA & STG series kits field installed, upcharge applies, lead times may apply.
- Kit #1: Nine (9) sets of #1 type tray slides and pilasters (field installed), bottom support of one (1) 18"L x 26"D (458 mm x 661 mm) pan or two (2) 14"L x 18"D (356 mm x 458 mm) pans.
- Kit #2: One (1) set half-section #2 steel rod tray slides and pilasters (field installed), rim support of one (1) 18"L x 26"D (458 mm x 661 mm) pan.
- Kit #3: Six (6) sets of universal type tray slides and pilasters (field installed), bottom support of one (1) 18"L x 26"D (458 mm x 661 mm) pan, two (2) 14"L x 18"D (356 mm x 458 mm) pans or two (2) 12"L x 20"D (305 mm x 508 mm) pans.
- Kit #4: Three (3) chrome shelves 26 1/16 "L x 21 1/16" D (669 mm x 548 mm). Optional wall mounted shelf support pilasters (field installed) with four (4) shelf clips per shelf available; adjustable on 1/2" (13 mm) increments (must order at time of cabinet order).
- Additional kit option components available individually.

| ETRIC DIMENSIONS ROUNDED UP TO THE NEAREST WHOLE MILLIMETER | KCL | Model         | Elevation | Right | Plan | 3D | Back |
|---|-----|---------------|-----------|-------|------|----|------|
| SPECIFICATIONS SUBJECT TO CHANGE WITHOUT NOTICE             |     | ST()2F-4HS-HC |           |       |      |    |      |
| WITHOUTNOTICE   |     |               |           |       |      |    |      |