

| PROJECT NAME | Location |         | AIA# |
|--------------|----------|---------|------|
| ITEM #       | QTY      | Model # | SIS# |

# **SPEC SERIES®**

PASS-THRU GLASS FRONT/SOLID REAR SWING DOORS HEATED CABINETS

models

STR2HPT-2G-2S

STA2HPT-2G-2S

STG2HPT-2G-2S



| STR2HPT-2G-2S |   |  |  |  |
|---------------|---|--|--|--|
| Exterior      | Stainless steel door, front & sides.                            |  |  |  |
| Interior      | Stainless steel side walls, back, floor, door liner, & ceiling. |  |  |  |
| Shelving      | (1) Interior kit option included per full section.              |  |  |  |

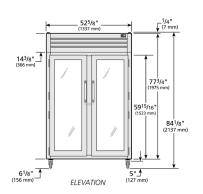
| STA2HPT-2G-2S |  |  |  |  |
|---------------|--|--|--|--|
| Exterior      | Stainless steel door, front & sides.                         |  |  |  |
| Interior      | Aluminum side walls & back. Stainless steel floor & ceiling. |  |  |  |
| Shelving      | (3) Heavy duty, chrome plated, wire shelves per section.     |  |  |  |
|               |  |  |  |  |


| STG2HPT-2G-2S |  |  |
|---------------|--|--|
| Exterior      | Stainless steel door, with matching aluminum sides.          |  |
| Interior      | Aluminum side walls & back. Stainless steel floor & ceiling. |  |
| Shelving      | (3) Heavy duty, chrome plated, wire shelves per section.     |  |

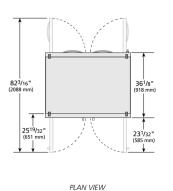
#### **SPECIFICATIONS Dimensions** Length 52% 1337 Depth 361/8 918 Height 773/4 1975 U.S. Electrical International Watts 3000 208-240/60/1 Voltage NEMA N/A Cord Length N/A N/A

# \* Height does not include 6%" (156 mm) for castors or 6" (153 mm) for optional legs. Height does not include ¼" (7mm) for system mechanical components. † Depth does not include 1½ for front & back door handles. Note: Requires hard wiring 208-240/60 Hz, single phase, 2 pole, 3 wire circuit.

### plan view







 $Specifications \ subject \ to \ change \ without \ notice.$  Chart dimensions are rounded up to the nearest %" (millimeters rounded up to the next whole number).





| PROJECT NAME | LOCATION |         | AIA# |
|--------------|----------|---------|------|
| ITEM #       | QTY      | MODEL # | SIS# |

## **SPEC SERIES®**

PASS-THRU GLASS FRONT/SOLID REAR SWING DOORS HEATED CABINETS

models

STR2HPT-2G-2S

STA2HPT-2G-2S

STG2HPT-2G-2S



## standard features

#### **HEATER SYSTEM**

- Cabinet designed to provide holding temperatures of 140°F to 180°F (60°C to 82.2°C). Heating system controlled by exterior on/off switch and electronic temperature control.
- One (1) stainless steel (for corrosion resistance), heating element for uniform generation of electric heat. Cabinet comes with a total of 3000 watts.
- Manually controlled vent located on top of the cabinet for positive humidity control.

#### **CABINET CONSTRUCTION**

- Insulation Entire cabinet structure and solid door are foamed-in-place using a high density, polyurethane insulation that has zero ozone depletion potential (ODP) and zero global warming potential (GWP).
- 5" (127 mm) diameter plate castors - locks provided on front set.

#### **DOORS**

- "Low-E", double pane thermal insulated glass.
- Lifetime guaranteed bolt style door lock standard.
- Lifetime guaranteed heavy duty all metal working door handles.

- Positive seal self-closing doors with 120° stay open feature.
   Lifetime guaranteed external cam lift door hinges, four (4) per door section.
- Magnetic door gaskets of one piece construction, removable without tools for ease of cleaning.

#### LIGHTING

 Incandescent interior lighting; lights activated by exterior on/off switch, safety shielded.

#### **MODEL FEATURES**

- Exterior digital temperature display, available with either °F or °C
- Designed to hold warm baked or cooked food. Cabinet is not designed to heat ambient or cold product.
- NSF-4 compliant for open food product.

#### **ELECTRICAL**

- True requires that a sole use circuit be dedicated for the unit.
- Unit comes with 3 feed wires (including ground) to be hardwired at installation site to a 208-240/60 Hz. single phase, 20 amp dedicated circuit.

#### OPTIONAL FEATURES/ ACCESSORIES

(upcharge & lead times may apply)

- 6" (153 mm) standard legs.
- 6" (153 mm) seismic/flanged legs.
- 6" (153 mm) stainless steel legs.

- Field reversible hinge.
- Additional shelves.
- · Security package.

#### SHELVING KIT OPTIONS

- STR series kits factory installed at no charge. STA & STG series kits field installed, upcharge applies, lead times may apply.
- Kit #1: Nine (9) sets of #1 type tray slides and pilasters (field installed), bottom support of one (1) 18"L x 26"D (458 mm x 661 mm) pan or two (2) 14"L x 18"D (356 mm x 458 mm) pans.
- Kit #2: One (1) set half-section #2 steel rod tray slides and pilasters (field installed), rim support of one (1) 18"L x 26"D (458 mm x 661 mm) pan.
- Kit #3: Six (6) sets of universal type tray slides and pilasters (field installed), bottom support of one (1) 18"L x 26"D (458 mm x 661 mm) pan, two (2) 14"L x 18"D (356 mm x 458 mm) pans or two (2) 12"L x 20"D (305 mm x 508 mm) pans.
- Kit #4: Three (3) chrome shelves 26 1/16 "L x 21 1/16 "D (669 mm x 548 mm). Optional wall mounted shelf support pilasters (field installed) with four (4) shelf clips per shelf available; adjustable on 1/2 " (13 mm) increments (must order at time of cabinet order).
- Additional kit option components available individually.

METRIC DIMENSIONS ROUNDED UP TO THE NEAREST WHOLE MILLIMETER

SPECIFICATIONS SUBJECT TO CHANGE WITHOUT NOTICE

